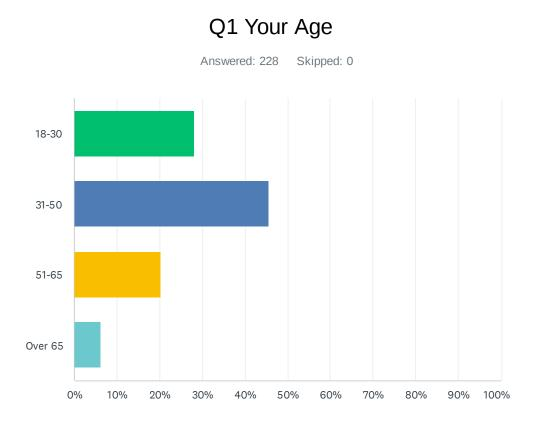
Appendix B

ONLINE AFFORDABLE HOUSNG SURVEY – SUMMARY

Total Responses 361

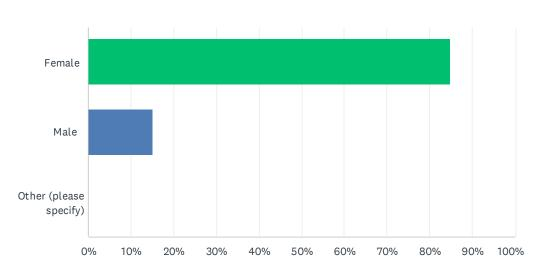
- 1. 46% OF RESPONDENTS WERE 31 50 YEARS OLD; 6% 65 YEARS AND OLDER.
- 2. 85 % WERE WOMEN
- 3. 88% WERE HEADS OF HOUSEHOLDS
- 4. 68% HAVE CHILDREN IN SCHOOL
 - a. 20% IN HS
 - b. 22% IN MS
 - c. 58% IN ELEM
- 5. 50% EMPLOYED FULTIME; 12% PART TIME; 34% NOT EMPLOYED
- 6. 59% HAD MONTHLY INCOME BELOW \$2500; 74% BELOW \$3,000; 90% BELOW \$4,000
- 7. 57% LIVE IN BRUNSWICK
- 8. 75% RENT THEIR HOUSING
- 9. 72% HAVE 4 OCCUPANTS OR LESS; 34% HAVE 2 OCCUPANTS
- 10. 51% HAVE 3 BEDROOMS; 30% HAVE 2 BEDROOMS
- 11. 62% REPORTED THEIR HOME IN GOOD CONDITION; 9% POOR NEEDING REPAIRS.
- 12. 42% SPEND LESS THAN \$1,000 MONTHLY FOR HOUSING EXPENSE; 25% SPEND \$1,000 - \$1500; 33% OVER \$1500,
- 13. 65% WANT TO IMPROVE THEIR HOUSING SITUATION; 48% WOULD LIKE TO OWN; 52% PREFER TO RENT,
- 14. 44% REQUIRE 3 BEDROOMS; 20% 2 BEDROOMS; 23% 4 BEDROOMS.
- 15. 40% CAN AFFORD UP TO \$1,000 PER MONTH; 25% UP TO \$1500 PER MONTH; 35% \$1500 - \$2500 PER MONTH.
- **16. 53% WOULD PREFER TO LIVE IN BRUNSWICK**



ANSWER CHOICES	RESPONSES
18-30	28.07% 64
31-50	45.61% 104
51-65	20.18% 46
Over 65	6.14% 14
TOTAL	228

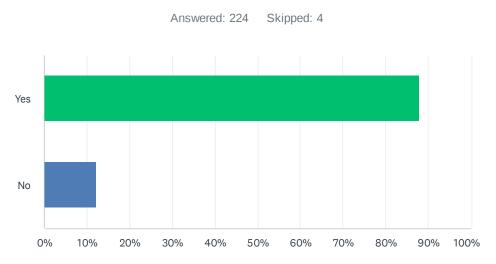


Answered: 226 Skipped: 2

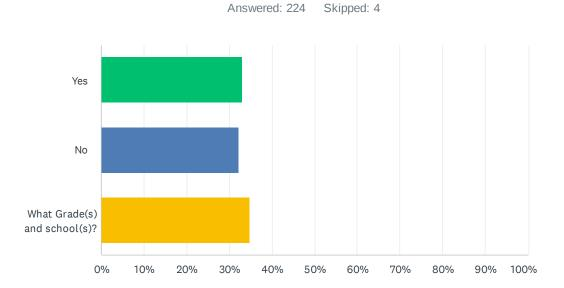


ANSWER CHOICES	RESPONSES	
Female	84.96%	192
Male	15.04%	34
Other (please specify)	0.00%	0
TOTAL	2	226

Q3 Are you the head of your family household?



ANSWER CHOICES	RESPONSES	
Yes	87.95%	197
No	12.05%	27
TOTAL		224

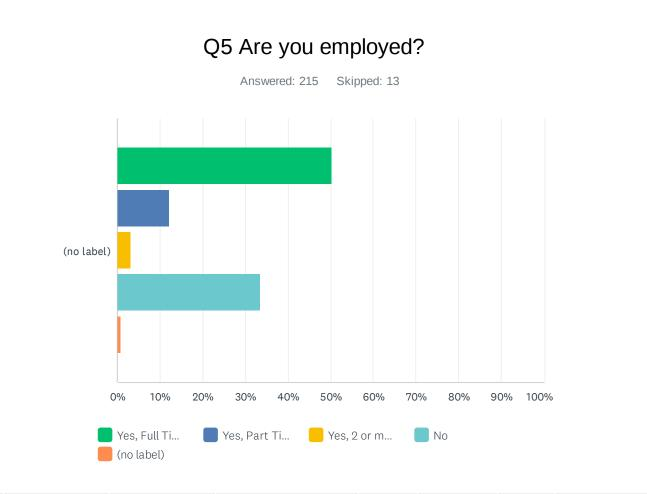


Q4 Do you have children in school?

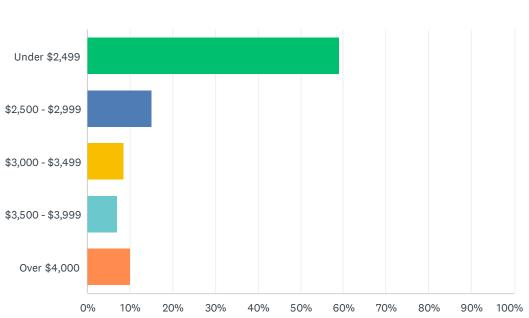
ANSWER CHOICES	RESPONSES	
Yes	33.04%	74
No	32.14%	72
What Grade(s) and school(s)?	34.82%	78
TOTAL		224

Schools Listed in Limited Responses

- 1, Brunswick High School 10
- 2. Burroughs Molette Elementary 8
- 3. Goodyear Elementary 6
- 4. Needlewood Middle School 5
- 5. Glynn Middle School 5
- 6. Altama Elementary School 4
- 7. Golden Isles Elementary School 3
- 8. St. Simons Elementary School 3
- 9. Jane Macon Middle School 2
- 10. Oglethorpe Point Elementary School 1
- 11. Greer Elementary School 1
- 12. Glynn Academy High School 1
- 13. Risley Elementary School 1



	YES, FULL TIME	YES, PART TIME	YES, 2 OR MORE JOBS	NO	(NO LABEL)	TOTAL	WEIGHTED AVERAGE	
(no label)	50.23% 108	12.09% 26	3.26% 7	33.49% 72	0.93% 2	215	2	2.23



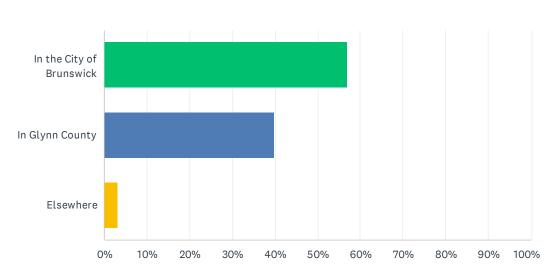
Q6 What is your monthly income?

Answered: 198 Skipped: 30

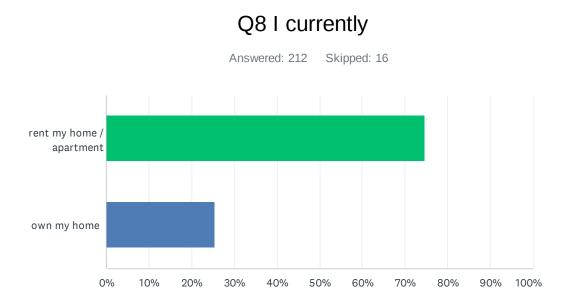
ANSWER CHOICES	RESPONSES	
Under \$2,499	59.09%	117
\$2,500 - \$2,999	15.15%	30
\$3,000 - \$3,499	8.59%	17
\$3,500 - \$3,999	7.07%	14
Over \$4,000	10.10%	20
TOTAL		198



Answered: 221 Skipped: 7



ANSWER CHOICES	RESPONSES
In the City of Brunswick	57.01% 126
In Glynn County	39.82% 88
Elsewhere	3.17% 7
TOTAL	221



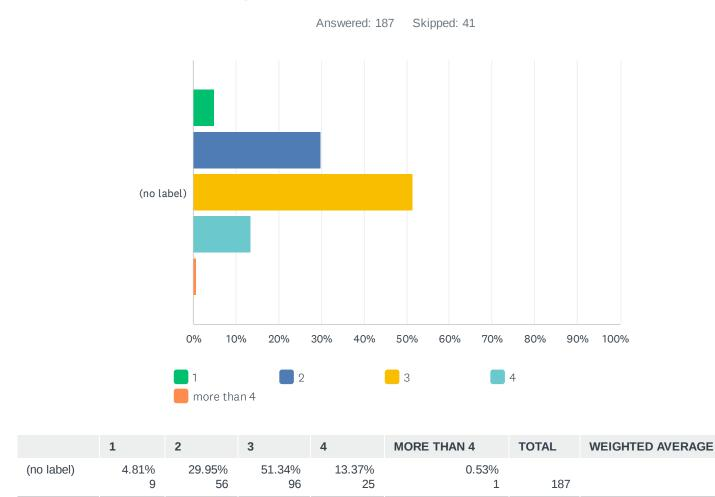
ANSWER CHOICES	RESPONSES	
rent my home / apartment	74.53%	158
own my home	25.47%	54
TOTAL		212

Q9 The number of people living in my current home is:

Answered: 211 Skipped: 17

Number of Occupants in Current Home - Limited Responses

1 Occupant	18	10%
2 Occupants	41	24%
3 Occupants	27	21%
4 Occupants	30	17%
5 Occupants	31	17%
6 Occupants	11	6%
7 or More Occupants	5	3%

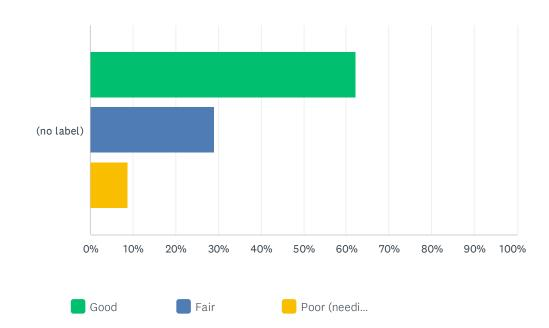


Q10 The number of bedrooms is

2.75

Q11 My homes condition is:

Answered: 220 Skipped: 8



	GOOD	FAIR	POOR (NEEDING MAJOR REPAIRS)		TOTAL	WEIGHTED AVERAGE	
(no label)	62.27% 137	29.09% 64		8.64% 19	220	1.46	6

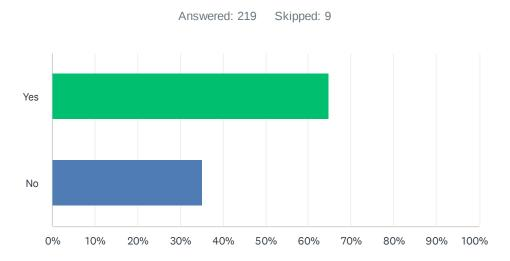
Q12 My current rent or mortgage expense plus utilities is

Answered: 188 Skipped: 40

Limited Responses - 178 Total

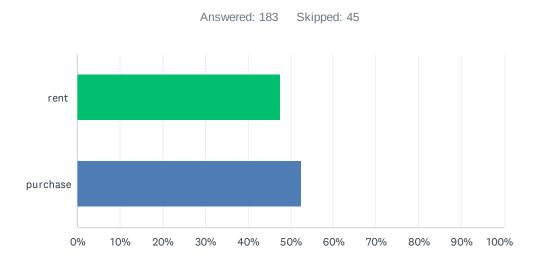
Less than \$1,000/month	75	42%
\$1,000 - \$1500	45	25%
\$1500 - \$2,000	23	21%
Over \$2,000	10	12%

Q13 I would like to improve my current housing and living condition



ANSWER CHOICES	RESPONSES	
Yes	64.84% 14	.42
No	35.16%	77
TOTAL	2	219

Q14 I would like to rent or purchase another home or apartment



ANSWER CHOICES	RESPONSES	
rent	47.54%	87
purchase	52.46%	96
TOTAL		183

Q15 Number of bedrooms needed

Answered: 172 Skipped: 56

Limited Responses:

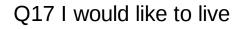
1 Bedroom	9	6%
2 Bedrooms	30	20%
3 Bedrooms	66	44%
4 Bedrooms	35	23%
5 or More	11	7%

Q16 I would like my total housing expense not to exceed

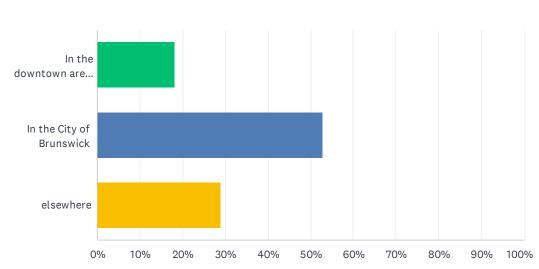
Answered: 131 Skipped: 97

Limited Responses

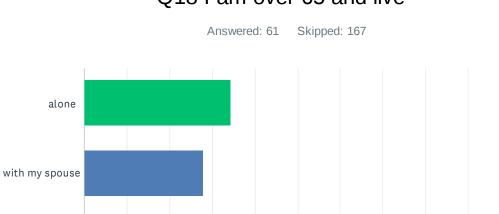
Less than \$500/month	23	17%
\$500 - \$1000/Month	31	23%
\$1,000 - \$1200/Month	16	12%
\$1200 - \$1500/Month	19	13%
\$1500 - \$2,000/Month	16	12%
\$2,000 - \$2,500/Month	21	16%
\$Over \$2,500/Month	11	7%



Answered: 176 Skipped: 52



ANSWER CHOICES	RESPONSES	
In the downtown area of Brunswick	18.18%	32
In the City of Brunswick	52.84%	93
elsewhere	28.98%	51
TOTAL		176



Q18 I am over 65 and live

0% 10% 20% 30% 40% 50% 60% 70% 80% 90% 100% **ANSWER CHOICES** RESPONSES 34.43% alone 27.87% with my spouse 37.70%

21

17

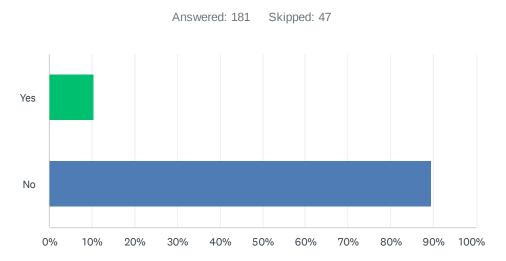
23

61

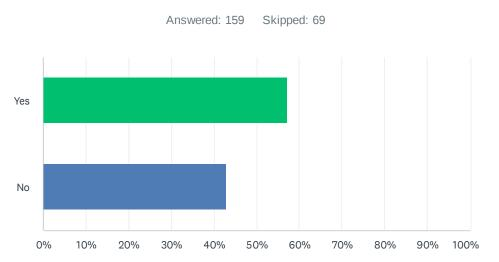
with others

with others

Q19 I am handicapped and have special needs in my home



ANSWER CHOICES	RESPONSES	
Yes	10.50%	19
No	89.50%	162
TOTAL		181



Q20 I would like to be	close to my work
------------------------	------------------

ANSWER CHOICES	RESPONSES	
Yes	57.23%	91
No	42.77%	68
TOTAL		159